# Product Catalogue



Urathon

SPECIALIST SUPPLIERS TO THE MOBILITY

& REHABILITATION INDUSTRY

## **Urathon**<sup>®</sup>

Urathon have been designing and brand manufacturing for many of the healthcare industries leading suppliers worldwide for almost 25 years including a number of the UKs largest providers to hospitals, community equipment stores and mobility dealers.

Our range of products are available to own brand by full mixed containers supplied directly from our wholly owned manufacturing base in China.

#### **Contents**

Bedroom Aids 3

Bathing, Showering, Toileting Aids 6

Mobility Aids 14

Moving & Handling 19

Around The Home 23

#### **Bedroom Aids**


Welcome to our 'Bedroom Aids' section, where you'll find a curated selection of essential products designed to enhance safety, comfort, and convenience in your bedroom. Explore our range of bed rails, bed supports, and commodes, thoughtfully chosen to provide the support you need to create a secure and comfortable bedroom environment. Whether you're looking for assistance with mobility or seeking solutions to improve your overall quality of life, our bedroom aids are here to help you rest easy.



• Length: 822mm • Width: 622mm • Height: 500mm • Max weight: 190kg

• BS EN ISO 10993-10

90321





#### **Double Bedstick**

- Adjustable Width
- Powder Coated White
- Lenath: 335mm
- Width: 960 1555mm
- Height: 440mm
- Max weight: 140kg
- BS EN ISO 10993-10



#### **Double Bedstick**

- Adjustable Width
- Chrome Plated
- Length: 335mm
- Width: 960 1555mm
- Height: 440mm
- Max weight: 140kg




#### **Bedstick For Divan Bed**

- Length: 805mm
- Width: 622mm
- Height: 646mm
- Max weight: 190kg
- BS EN ISO 10993-10

90322

90354



## **Straps (PAIR) for UEL90321/90322**

Length: 2500mmWidth: 25mmMax weight: 50kg

90324



#### **Bed Grab Rail**

Length: 653mmWidth: 435mmHeight: 510mmMax weight: 165kgBS EN ISO 10993-10

90521



## Bed Lever with Straps

Length: 610mmWidth: 362mmHeight: 561mmMax weight: 160kgBS EN ISO 10993-10

90325



#### **Stacking Commode Chair**

- Height Adjustable
- Fixed Arms
- HF Vinyl Welded Padded Seat & Back
- Brown powder coated steel frame
- Anti Rattle Ring & DIP Moulded Ferrule
- Commode Pan & LidLength: 525-545mm
- Width: 551mmHeight: 785-930mm
- Seat Height: 452-602mmMax weight: 160kg
- BS EN ISO 10993-10

90096



## Stacking Commode Chair with Removable Arms

- Height Adjustable
- Removable Arms
- HF Welded Padded Seat & Back
- Brown padding and brown powder coated steel
- Anti Rattle Ring & DIP Moulded Ferrule
- Commode Pan & Lid
- Length: 525-545mm
- Width: 551mm
- Height: 785-930mm
- Seat Height: 452-602mm
- Max weight: 160kg
- BS EN ISO 10993-10



## **Bed Bumpers with Mesh Divide**

- Blue with black mesh
- Length: 2000mm
- Width: 710mm
- Height: 10mm

90522



#### Bed Bumpers with Mesh Divide

- Cream with white mesh
- Length: 2000mm
- Width: 710mm
- Height: 10mm

90560



#### **Postural Wedge**

- Non slip material
- Length: 530mm
- Width: 275mm
- Height: 210mm

90397





#### Freedom 2 Bed Lever

- Compatible with the Freedom 2 Bed
- Length: 126mm
- Width: 286mm
- Height: 713mm
- Max weight: 160kg

90558

#### **Bathing, Showering, Toileting Aids**

Introducing our 'Bathing, Showering, and Toileting Aids' section, a collection of essential products designed to make your daily hygiene routines safer and more comfortable.

Dive into our selection of bath seats, bath stools, shower chairs, and toilet frames, carefully chosen to provide you with the support and assistance you need to maintain your independence in the bathroom. Our goal is to help you enjoy a sense of security and convenience while promoting your well-being, so you can confidently and comfortably carry out your daily self-care rituals.



- Strong suction feet
- Available in 150mm, 250mm and 350mm height options
- Length: 290mm
- Width: 450mm
- Max weight: 190kg



#### 26" Bath Board 4 Slat

- Adjustable securing brackets
- Length: 240mmWidth: 600mm
- Height: 20mm



#### 27" Bath Board 4 Slat

- Adjustable securing brackets
- Length: 240mmWidth: 690mm
- Height: 20mm

28"

#### 28" Bath Board 4 Slat

- Adjustable securing brackets
- Length: 240mmWidth: 710mm
- Height: 20mm

90212



90210

#### 26" Bath Board 6 Slat

- Adjustable securing brackets
- Length: 360mmWidth: 660mmHeight: 20mm
- Max weight: 190kg

27"

#### 27" Bath Board 6 Slat

- Adjustable securing brackets
- Length: 360mmWidth: 690mm
- Height: 20mm
- Max weight: 190kg

90255

90211



#### 28" Bath Board 6 Slat

- Adjustable securing brackets
- Length: 360mm
- Width: 710mm
- Height: 20mmMax weight: 190kg

90256



## Aston AP Aluminium Shower Chair

- Removable PU Back and PU Horseshoe Seat with Aperture Plug
- 4 x Braked Nylon Castors
- Fold Up PU Arms Pads
- Removable Swing Away Leg Rests and Nylon Angle Adjustable Footplates
- Potty
- Seat width: 460mm
- Seat height: 510-535mm
- Height: 985-1010mm
- Length: 860mm
- Width: 569mm
- BS EN ISO 10993-10



#### Aston SP Aluminium Shower Chair

- Removable PU Back and Horseshoe Seat with Aperture Plug
- 2 x Braked Nylon Castors and 2 x 24"" MAG Wheels with PU Tyres and Q.R Pins
- Fold Up PU Arms Pads
- Removable Swing Away Leg Rests and Nylon Angle Adjustable Footplates
- Potty
- Seat width: 460mm
- Seat height: 510-535mm
- Height: 985-1010mm
- Length: 860mm
- Width: 569mm
- BS EN ISO 10993-10





#### Aston AP HD Aluminium Shower Chair

- Removable PU Back PU Horseshoe Seat with Aperture Plug
- 4 x Braked Nylon Castors
- Fold Up PU Arms Pads
- Removable Swing Away Leg Rests and Nylon Angle Adjustable Footplates
- Potty
- Seat width: 560mm
- Seat height: 510-535mm
- Height: 985-1010mm
- Length: 860mm
- Width: 569mm
- BS EN ISO 10993-10

90350



90209

#### Aston AP XXL Aluminium Shower Chair

- Removable PU Back, PU Horseshoe Seat with Aperture Plug
- 4 x Braked Nylon Castors
- Fold Up PU Arms Pads
- Removable Swing Away Leg Rests and Nylon Angle Adjustable Footplates
- Pottv
- Seat width: 600mm
- Seat height: 510-535mm
- Length: 860mm
- Width: 569mm
- Height: 985-1010mm
- Max weight: 300kg
- BS EN ISO 10993-10

90513

#### **Aston Self Propel Wheel Kit available**



## Aston AP Aluminium Shower Chair, Tilt in Space

- Lightweight aluminium frame Easy to manoeuvre and offers long-term rust-free durability.
- Tilt and space chair ideal for showering people comfortably
- 4 x Large, braked, robust castors for durability and manoeuvrability.
- Polyurethane seat, seat-infill, back and armrests are water-resistant, easy to clean and comfortable.
- Full height adjustable to suit all heights of the users
- Simple swing away and height adjustable footrests
- Easy to clean seat and removable back
- Flip up arm rests For easy side transfer
- Large capacity commode pan and lid
- BS EN ISO 10993-10

90581



#### Toilet Frame, Height Adjustable

• Complete with Injection Moulded Seat

Length: 443-471mmWidth: 607-612mmHeight: 622-771mmSeat height: 428-578mm

Max weight: 190kgBS EN ISO 10993-10

90341



## Toilet Frame, Width & Height Adjustable

• Complete with Injection Moulded Seat

Length: 443-471mm
Width: 570-720mm
Height: 622-771mm
Seat height: 428-578mm
Max weight: 190kg

• BS EN ISO 10993-10

90532



#### Aluminium Swivel Bather

- Adjustable Width
- Width: 770 820mm
- Height: 530mm
- Width between arms: 600-700mm
- Max weight: 150kg
- BS EN ISO 10993-10

90071



#### Toilet Frame, Clip on Seat & Chute

- Height Adjustable
- Length: 465 495mm
- Width: 558mm
- Height: 690 835mm
- Seat height: 483-628mm
- Max weight: 190kg
- BS EN ISO 10993-10



### Chrome Plated Glideabout

- 4 x Castors
- Removable, Grey Aperture Seat with Padded Vanity Cover
- Removable Arm Rests, Backrest, Leg Rests
- Potty
- Grey Vinyl Apholstery
- Length: 840mm
- Width: 525mm
- Height: 985mm
- Seat height: 525mm
- Max weight: 165kg

90099



#### Height Adjustable Chrome Plated Glideabout

- Height Adjustable
- Height: 985 1085mm
- Seat height: 525 625mm
- Max weight: 165kg

90294



#### Mild Steel Glideabout

- 4 x Castors
- Removable, Grey Aperture Seat with Padded Vanity Cover
- Removable Arm Rests, Backrest, Leg Rests
- Potty
- Grey Vinyl Apholstery
- Length: 922mm
- Width: 530mm
- Height: 962mm
- Seat height: 528mm
- Max weight: 165kg
- BS EN ISO 10993-10



#### Height Adjustable Mild Steel Glideabout

- Height Adjustable
- Height: 985-1085mm
- Max weight: 165kg

• BS EN ISO 10993-10

90595



#### **KD Glideabout**

- Easy to Dissassemble
- Removable Aperture
- Padded Vunyl Seat
- Removable Back, Arms and Swing Angle Leg Rests
- Length: 902mm
- Width: 520mm
- Height: 908mm
- Seat height: 530mm
- Max weight: 190kg
- BS EN ISO 10993-10

90519



90517

#### Drop Down Rail with Support Leg

Length: 692mmWidth: 100mm

• Height: 750mm

• Max weight: 190kg

• BS EN ISO 10993-10

#### **Hospital Portering Chair**

- Full PU Seat and back Durable, robust, easy to clean and reduces any cross-infection risk.
   Ideal in heavy usage situations
- Strong balanced footplate Durable with the ability to take the full user weight without tipping
- The footplate is made from HDPE plastic

   Robust and ideal for infection control.

   Competitors tend to use wood which is a cross infection risk
- Stainless steel frame Ensure product longevity. Allows the product to be used outside without fear of rust. Easy to wipe surface reduces risk of cross infection. Competitors are made from mild steel that can rust when exposed to the inclement weather

 300kg SWL – Most competitors are only 190 KGs, so this can be used with the heaviest of patients

Weight

300kg

- Moulded drop-down arms Allows for quick and safe side transfers
- Accessory mounts Allows IV poles etc to be used with the chair
- Xray/notes pocket as standard Enables the users records to be transported safely with the user from department to department.
- BS EN ISO 10993-10
- Size 600 x 865 x 1040
- Seat Width 540mm
- Seat Depth 410mm
- Seat Height 540mm
- Backrest Height 480mm





#### **Aquarius KD Shower Commode Chair**

- Can be easily used as a; shower chair, freestanding toilet raiser and commode
- Removable padded backrest
- Removable arms
- Easily removable height adjustable legs
- Non slip rubber feet
- Removable potty

- Aperture seat with padded vanity cover
- Length: 395mm
- Width: 505mm
- Weight: 750 877mm
- Seat Height: 420 545mm
- Seat width: 460mm
- Weight: 5.1kg
- Max user weight: 130kg

90667



#### **Greenwal KD Ali Shower Chair**

- Removable, padded armrests for comfort and added security
- Blow-molded seat and back provide comfort and strength and is warm to the touch
- Drainage holes in bench reduce slipping
- Aluminum frame
- Leg height adjusts in

25mm increments

- Product Specifications
- Product Weight: 4.4kg
- Max user weight: 136kg
- Seat width: 400mm
- Seat width: 330mm
- Seat to Floor Height: 400mm – 530mmWidth Between Arms: 490mm

90666



#### **Shower Stool**

- Height Adjustable
- Powder Coated Steel Frame
- Easy to remove PP Seat
- Aluminium option
- Length: 370-395mm
- Width: 529-540mm
- Height: 560-710mm
- Seat height: 480-630mm
- Max weight: 127kg
- BS EN ISO 10993-10

KD Teak bath stool

Height Adjustable

Length: 555-610mm

Width: 555-610mm

Height: 380-510mm

Max weight: 300kg



## HD Suction Grab Rail 44/56cm

- Bar adjustable over 12cm
- Strong rubber suction cups
- Secure suction cups by lowering the lever
- Max weight: 40 kg

90631



## HD Suction Grab Rail 55/68cm

- Bar adjustable over 12cm
- Strong rubber suction cups
- Secure suction cups by lowering the lever
- Max weight: 40 kg

90632



## HD Suction Grab Rail 65/78cm

- Bar adjustable over 12cm
- Strong rubber suction cups
- Secure suction cups by lowering the lever
- Max weight: 40 kg

90633



#### Raised Toilet Seat, No Lid

- Ergonomic design, Strong, durable and easy to clean
- Easy adjustable fixings for secure fit on most toilets
- Quick to fit or remove
- Max weight: 190kg

90635



#### Raised Toilet Seat, No Lid

- Ergonomic design, Strong, durable and easy to clean
- Easy adjustable fixings for secure fit on most toilets
- Quick to fit or remove
- Max weight: 190kg

90636



#### Raised Toilet Seat, No Lid

- Ergonomic design, Strong, durable and easy to clean
- Easy adjustable fixings for secure fit on most toilets
- Quick to fit or remove
- Max weight: 190kg

90637



#### Raised Toilet Seat, With Lid

- Ergonomic design, Strong, durable and easy to clean
- Easy adjustable fixings for secure fit on most toilets
- Quick to fit or remove
- Max weight: 190kg

90660



#### Raised Toilet Seat, With Lid

- Ergonomic design, Strong, durable and easy to clean
- Easy adjustable fixings for secure fit on most toilets
- Quick to fit or remove
- Max weight: 190kg

90661



#### Raised Toilet Seat, With Lid

- Ergonomic design, Strong, durable and easy to clean
- Easy adjustable fixings for secure fit on most toilets
- Quick to fit or remove
- Max weight: 190kg



#### **Toilet Surround Height and Width Adjustable**

- Height & Width Adjustable
- Floor fixing option available
- Length: 450 455mm
- Width: 584 734mm
- Height: 645 795mm
- Max weight: 190kg
- BS EN ISO 10993-10

90438

90116



#### **Toilet Surround**

- Height Adjustable
- Floor fixing option available
- Length: 450 455mm
- Width: 524mm
- Height: 645 795mm
- Max weight: 180kg
- BS EN ISO 10993-10

90028



#### **Static Shower Chair**

- Height Adjustable
- Length: 480-505mm
- Width: 620 645mm
- Height: 775-925mm
- Seat height: 440-590mm
- Max weight: 160kg
- BS EN ISO 10993-10

4 Part Bath Step • Length: 375mm • Width: 480mm • Height: 110mm • Max weight: 250kg



#### **Male Urinal Bottle** with lid

• Length: 126mm • Width: 98mm • Height: 225mm

90597



#### **Swivel Bath Stool**

- PU Seat with Lockable Swivel Function
- Storage Tray
- Height Adjustable
- Length: 380mm
- Width: 380mm
- Height: 410 580mm
- Max weight: 135kg

90398

#### **Mobility Aids**

Welcome to our 'Mobility Aids' section, where we proudly offer a range of products dedicated to enhancing your freedom of movement and independence.

Explore our selection of rollators, designed to provide you with stability and support as you navigate through your daily life. We understand the importance of maintaining an active lifestyle, and our mobility aids are here to help you do just that. With our rollators, you can move with confidence and ease, whether you're indoors or outdoors, and enjoy the freedom you deserve.



#### 4 Wheeled Aluminium Rollator

- Foldable
- 200mm PU Castor
- Seat, Back Rest and Bag
- Length: 670mm
- Width: 630mm
- Width between arms: 445mm
- Height: 800 980mm
- Seat height: 550mm
- Max weight: 145kg
- BS EN ISO 10993-10

90387



## 3 Wheeled Mild Steel Rollator

- Foldable
- 200mm PU Castor
- Bag
- Length: 670mm
- Width: 715mm
- Width between arms: 510mm
- Height: 780-930mm
- Max weight: 125kg
- BS EN ISO 10993-10

90518

Max



#### 3 Wheeled Aluminium Rollator

- Lightweight Grey powder coated Aluminium frame
- Easy to fold
- Height adjustable push handles
- Push to lock brakes
- 200mm PU castor wheels
- Bag included
- Height: 800 980mm
- Length: 670mm
- Total Width at rear: 685mm
- Max weight: 125kg
- BS EN ISO 10993-10


90386



## Lightweight 4 Wheel Rollator

- Foldable
- Aluminium frame weighing only 6.9kg
- PP+PVC 8" Wheels
- Metallic
- Length: 750mm
- Width: 650mm
- Height: 875-975 mm
- Seat height: 545mm
- Max weight: 136kg

90527



#### HD Lightweight 4 Wheel Rollator

- Foldable
- Aluminium frame weighing only 9.6kg
- PP+PVC 8" front and 10" rear Wheels
- Metallic
- Length: 700mm
- Width: 780mm
- Height: 910-1010mm
- Seat height: 580mm
- Max weight: 200kg

90526



#### Leo Rollator

- One touch adjustable height push handles with Ergonomic comfort grips
- Breathable fabric seat
- Height and depth adjustable padded backrest
- Push to lock brakes with safe internal routed brake cables
- Large 10" Front and 8" Rear wheels with PU Flat Free Tyres
- High quality easily removable zip-shut storage bag
- Easy folding with simple click to lock mechanism
- Simple to attach cane holder
- Weight: Small 7.5kg, Meduim 7.8kg
- Length: 720mm
- Width: Folded 280mm, Unfolded 610mm
- Max Weight: 130kg

Small	90653
Medium	90652



#### **Aries Rollator**

- One touch adjustable height push handles with Ergonomic comfort grips
- Uprated soft padded seat
- Height and depth adjustable padded backrest
- Push to lock brakes with safe internal routed brake cables
- Large uprated 10" Front and 8" Rear wheels with PU Flat Free Tyres
- High quality easily removable zip-shut storage bag
- Easy folding with simple click to lock mechanism
- Simple to attach cane holder
- Weight: Small 7.5kg, Meduim 7.8kg
- Length: 720mm
- Width: Folded 280mm, Unfolded 610mm
- Seat Height: Small 540mm, Medium 620mm
- Max Weight: 130kg

Small	90655
Medium	90654



#### Taurus Rollator

- One touch adjustable height push handles with Ergonomic comfort grips
- Luxury Genuine stitched leather finishing on padded seat
- Height and depth adjustable padded backrest
- Push to lock brakes with safe internal routed brake cables
- Large uprated 10" Front and 8" Rear wheels with chunky treaded PU Flat Free Tyres
- Genuine stitched leather removable zip-shut storage bag
- Easy folding with simple click to lock mechanism
- Simple to attach cane holder
- Weight: Small 7.5kg, Meduim 7.8kg
- Length: 720mm
- Width: Folded 280mm, Unfolded 610mm
- Seat Height: Small 540mm, Medium 620mm
- Max Weight: 130kg

Small	90657
Medium	90656

#### Hybrid 2 in 1 Rollator Range

The uniquely designed frame of our Leo, Aries and Taurus Hybrid Rollator/ Wheelchairs are made of high-quality lightweight Aluminium This highly versatile mobility aid offers the user the functionality of having one unit which can be used both as a standard rollator and also easily transformed into a transit wheelchair with no tools required.

This Hybrid range has all of the features of the rollator with the additional added leg rests with flip up footplates and ergonomic arm rests which both fold easily out of the way when used as a rollator. The padded back support can be simply lifted from one side to the other in order that it works for both rollator seat support and wheelchair backrest.

The push handles are simple to height adjust. The unit comes with a quality bag which does not have to be removed when used as a wheelchair.

90683

#### Leo Hybrid 2 in 1 Rollator



90685

#### Aries Hybrid 2 in 1 Rollator

90687

#### **Taurus Hybrid 2 in 1 Rollator**



#### **Aluminium Transit Wheelchair with Flip up Arms**

Suitable for both indoor and outdoor use, this attendant-propelled wheelchair is an excellent choice for the occasional user.

Weighing just 15kg it affords a good degree of comfort thanks to padded upholstery, This unit has simple, detachable, length adjustable footrests with fold up footplates and flip up easily removable arm rests for simple side transfers.

The unit features attendant operated brakes and additional push to lock parking brakes which are easy to reach for both attendant and user. Rear

The half folding backrest and easy folding frame make this the perfect compact choice for those that need a chair to take in the back of their car or for travel purposes.

This chair has been crash tested and can be used for secured transport within a motor vehicle.





## **Evolution 3 Wheel Steel Walker** with Seat

- Unique design with built in seat and backrest
- Lightweight and Easy to fold
- Push to lock brakes
- 200mm PU castor wheels
- Height adjustable push handles
- Simple folding mechanism
- Bag included

• Length: 63.5cm

• Width: 58cm

• Height: 82 – 99cm

• Weight: 6.5kg

• Maximum bag load:

5kg

• Seat height: 53cm

Max user weight: 115kg

• BS EN ISO 10993-10

90594



#### **Forearm Rollator**

The Forearm Rollator has been designed to provide superior upper body support for users with limited hand and forearm strength.

The rollator has comfortable height and depth adjustable padded forearm supports providing increased level of support without relying on the wrists and fingers. Both have cable loop brakes that are easy to reach and utilise even for those with limited hand strength.

The four castors have flat free tyres and the lightweight Aluminium frame is easy to fold. When folded the unit is still compact enough to store in a car boot for transport.

When stationary the brakes can be locked and parked in place to prevent any accidental movements.

The integral, comfortable, breathable fabric seat and padded backrest are ideal when a quick break is required. The rollator also has a convenient holder for a walking stick and a detachable fabric bag.

- Height and depth adjustable PU Forearm supports
- Lightweight
- Easy to fold
- Height adjustable handles
- Detachable carry bag
- Loop handled cable brakes

- Built in seat and backrest
- PU castors
- Length: 795mm
- Width: 645mm
- Height: 1100-1225mmSeat height: 535mm
- Max weight: 136kg

#### **Moving & Handling**

Discover our 'Moving and Handling' section, a dedicated collection of products designed to assist occupational therapists and caregivers in providing safe and efficient patient care.

Within this section, you'll find a comprehensive range of equipment and aids specially crafted to facilitate the seamless movement of patients from one place to another. Our selection includes items that prioritize patient comfort, safety, and ease of use, enabling professionals to deliver top-quality care.

With these valuable tools at your disposal, you can confidently and effectively manage patient transfers and handling, ensuring their well-being and comfort at every step.







#### **RS2 Patient Transfer Assist**

- Low step on height base for ease with clients who have minimal leg movement
- Anti slip base ensures the client is safe and secure in transfer
- Low friction castor for ease of manoeuvrability
- One foot touch brake keeps the base stable when embarking and disembarking from the raiser
- Versatile handle design ensures carers of all shapes and sizes can easily manoeuvre it
- Adjustable knee pad gives the client support and comfort when in use
- Length: 635mm, Width: 607mm, Height: 1186mm
- Max weight: 160kg
- BS EN ISO 10993-10

90380



#### Ladder Belt (Sliding Support Strap)

• For use on RS2 Patient Transfer Assist

Length: 2000mmWidth: 100mmHeight: 20mm

90330



#### **Patient Handling Belt**

- For use on RS2 Patient Transfer
- 3 sizes available S,M,L
- Length (mm): S:1050 / M:1300 / L:1500
- Width (mm): S:975 / M:1150 / L:1350
- Height: 100mm

#### **RS3 Patient Mover plus Support Seat**

- Perfect for users who can raise themselves to an upright or semi upright position
- Compact size. Turns in its own space
- Articulating knee pad
- High grip 'footprints'
- Excellent manoeuvrability in tight spaces • Quick and easy seated transfer. One carer needed
- Multi-height adjustment

- Max weight: 150kg





#### **Around The Home**

Welcome to our 'Around the Home' section, where you'll find a thoughtfully curated collection of products designed to improve the functionality and comfort of your living space. Explore our range of footstools, overbed tables, and perching stools, each carefully selected to enhance your daily life. Whether you're seeking extra support while sitting or assistance with daily tasks, our home-focused aids are here to make your surroundings more accommodating and user-friendly. Elevate your home environment and enjoy increased convenience and ease with our selection of purposeful products



• Height: 710-910mm

• Max Weight: 5kg

**Overchair Table** 

This curved overchair/bed table is both width and height adjustable allowing the table to be set up perfectly to the requirements of the user. This table is great for use with chairs, single beds and wheelchairs.

The kidney shaped top is designed to curve gently around the user reducing the need for them to reach forward, it also allows them to rest their arms comfortably on the table top whilst still having a large usable work area.

90615



#### **Overbed Table**

- Height Adjustable
- NO Castors
- Cream Powder Coated Steel Frame
- Beech Veneer Top
- Length: 697mm
- Width: 413mm
- Height: 630 930mm
- BS EN ISO 10993-10

90290



## Overbed Table with Castors

- Height Adjustable
- 4 x 2" Braked Castors
- Cream Powder Coated Steel Frame
- Beach Veneer Table Top
- L: 697mm. W: 413mm
- Height: 630 930mm
- BS EN ISO 10993-10

90291



#### **Vinyl Footstool**

- Height Adjustable
- 4 x Ferrule
- Length: 500mm
- Width: 315mm
- Height: 380-530mm
- Seat height: 380-535mm
- Max weight: 100kg
- BS EN ISO 10993-10

90454



## Vinyl Footstool on Castors

- Height Adjustable
- 4 x 40mm Castors
- Length: 500mm
- Width: 345mm
- Height: 375-525mm
- Seat height: 375-525mm
- Max weight: 100kg
- BS EN ISO 10993-10



#### **Perching Stool**

- HF Vinyl Padded Seat
- Adjustable Height
- Length: 415- 460mm
- Width: 561 620mm
- Height: 561 705mm
- Seat height: 540-686mm
- Max weight: 160kg
- BS EN ISO 10993-10



## Perching Stool with Arms

- HF Padded Seat
- Steel Loop Arms, No Back
- Adjustable Height
- Length: 415- 460mm
- Width: 561 620mm
- Height: 561 705mm
- Seat height: 540-686mm
- Max weight: 160kg
- BS EN ISO 10993-10

90168



## Perching Stool with Arms and Back

- HF Vinyl Seat
- Steel Loop Arms & Steel Back
- Adjustable Height
- Length: 415 460mm
- Width: 560 620mm
- Height: 815 960mm
- Seat height: 540 685mm
- Max weight: 160kg
- BS EN ISO 10993-10

90169



90167

#### Perching Stool with Arms and HF Back

- HF Vinyl Seat
- Steel Loop Arms & HF Back
- Adjustable Height
- Length: 415 460mm
- Width: 560 620mm
- Height: 830 975mm
- Seat height: 540 685mm
- Max weight: 160kg
- BS EN ISO 10993-10



#### Bariatric Perching Stool with Arms & HF Back

- HF Seat and HF Back
- Adjustable Height
- Length: 500 550mm
- Width: 690 750mm
- Height: 950 1095mm
- Seat height: 570-715mm
- Max weight: 290kg
- BS EN ISO 10993-10

90327



## Perching Stool with PU Seat

- Adjustable Height
- Length: 415 460mm
- Width: 560 620mm
- Height: 545 685mm
- Seat height: 535 680mm
- Max weight: 160kg
- BS EN ISO 10993-10

90270



# Perching Stool with PU Seat and Steel Arms

Adjustable Height

• Length: 415 - 460mm

• Width: 560 - 620mm

• Height: 723-868mm

• Seat height: 535 - 680mm

• Max weight: 160kg

• BS EN ISO 10993-10

90271



## Perching Stool with PU Seat, Steel Arms and Back

• Adjustable Height

• Length: 415 - 460mm

• Width: 560 - 620mm

• Height: 815 - 960mm

• Seat height: 535 - 680mm

• Seat width: 325mm

• Seat depth: 265mm

• Max weight: 160kg

• BS EN ISO 10993-10

90272



#### Perching Stool with PU Seat, Steel Arms, Back

• 35mm Extended Seat

Adjustable Height

• Length: 415 - 460mm

• Width: 560 - 620mm

• Height: 815 - 960mm

• Seat height: 535 - 680mm

• Seat width: 368mm

• Seat depth: 275mm

• Max weight: 160kg

• BS EN ISO 10993-10



# Perching Stool with PU Seat, Steel Arms and Padded Back

Adjustable Height

• Length: 415 - 460mm

• Width: 560 - 620mm

• Height: 855 - 1000mm

• Seat height: 535 - 680mm

• Seat width: 325mm

• Seat depth: 265mm

• Max weight: 160kg

• BS EN ISO 10993-10

90273



# Perching Stool with PU Seat, Steel Arms and Padded Back

• 35mm Extended Seat

• Adjustable Height

• Length: 415 - 460mm

• Width: 560 - 620mm

• Height: 855 - 1000mm

• Seat height: 535 - 680mm

• Seat width: 368mm

• Seat depth: 275mm

Max weight: 160kgBS EN ISO 10993-10

90674



#### Bariatric Perching Stool with PU Seat, PU Back & Arms

Adjustable Height

• Length: 465-515mm

• Width: 650-710mm

• Height: 790 - 935mm

• Seat height: 485-630mm

• Max weight: 290kg

• BS EN ISO 10993-10



#### **KD Perching Stool**

- Removable Arms, Legs and Back
- Steel Arms
- Height Adjustable
- Max weight: 160kg
- BS EN ISO 10993-10

90626



## 2 Tier KD Dinner Trolley

- Height Adjustable
- 2 x Removable Shelves
- Length: 501mmWidth: 445mm
- Height: 845 945mm
- BS EN ISO 10993-10

90072



## Two Tier Trolley with Brakes

- Push to lock brakes
- Length: 530mm
- Width: 595mm
- Height: 770 910mm
- Castor size: 150mm
- Max weight: 125kg
- BS EN ISO 10993-10

90668



#### **Half Step**

- Adjustable Feet
- Removable slip resistant mat
- Plastic will not rust
- Length: 430mm, Width: 735mm, Height: 112mm
- Max weight: 190kg

90141



#### **Back Rest**

- Folds flat for easy storage
- Sturdy frame with breathable mesh fabric
- Adjustable soft pillow
- 5 levels of angle adjustment
- Width: 580mm, Depth: 515mm, Height: 560mm
- Max weight: 127kg



#### Call **01249 760581**

#### Email sales@urathon.com

Visit www.urathon.com

